MOST POPULAR CHECKOUTS

Of all the items borrowed this year, these were the most popular.





group events
40,789
group event attendance

1,649

EVENTS, WORKSHOPS, & CLASSES

1,103 **532** 840 5,191 6,112 kids signed up for english for focus on early outreach and one-on-one speakers of other offsite event help & workshop the summer literacy event languages attendance attendance reading game attendance sessions

COMPARED TO LAST YEAR

+26% group events


+43% group event attendance

ANNUAL REPORT



2023 YEAR IN REVIEW Town of Harrison

Tibrary

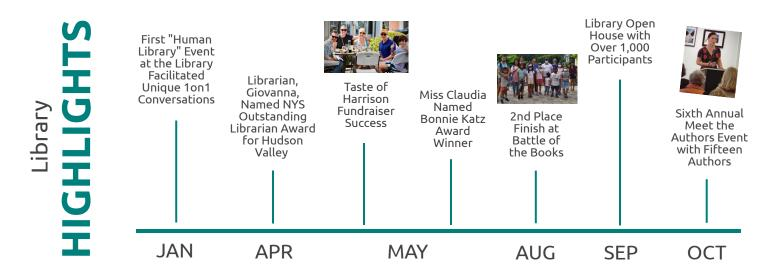




Thank you!



As we turn the page on another incredible year, we want to extend our heartfelt thanks to each and every one of you who visited, volunteered, and supported the library. We've shared countless stories, learned new things together, and connected in ways that have truly enriched our community. Thank you for being a part of the library's story in 2023!



BY THE NUMBERS

		000	
library card reference questions ph holders answered cl	- library card	reference questions	184 physi chec

FINANCIAL OVERVIEW

REVENUE

Local Public Funds\$2,793,829
System Cash Grants\$14,377
Investments\$65,734
Library Charges\$5,286
Other\$612

Revenue.....\$2,879,838 Starting Balance....\$573,699 Grand Total.....\$3,453,537

EXPENSES

Salaries & Benefits.	\$2,190,893
Library Materials	\$130,913
Facilities	\$169,488
Other Expenditures	\$170,151
Transfers	\$112,000

Expenses & Transfers...\$2,773,445 Ending Balance....\$680,092 Grand Total.....\$3,453,537

+38% library visits

compared to 2022

+23% website visits compared to 2022

145,250

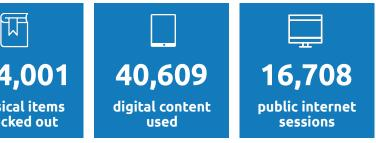
148,512

library visitors

website

visitors





LIBRARY COLLECTION

PHYSICAL 90,289 items available

PHYSICAL 7,655 items added

DIGITAL 183,137 content available

DIGITAL 12,211 content added